

JS 445~465W MONO 9BB HALF-CUT MODULE 144M6

▲ 1.6°C

It's temperature is 1.6°C lower than that of the conventional module

4% more energy



▲ Half-Cut technique leads to increased power output

When the cells are cut into halves, the current are also halved, which enables less internal loss. Series-parallel wiring improves power performance. The working temperature of module and junction box are lower than that of conventional types, which effectively reduces the hot spot risk and reduces overall module damage.

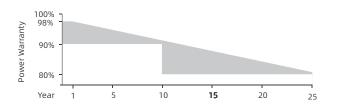


▲ Series-parallel wiring mode results in reduced shading loss

Series-parallel wiring will not only reduce power lows from shade but also improves the effective use of supports and space

LINEAR PERFORMANCE WARRANTY

2-25 years decay < 0.55% annually on average



CERTIFICATES

*Certification requirements vary in different markets, please consult with JShine Solar Optronics sales team for appropriate certification.



Reduced encapsulation loss due to reduced current

HC module is of lower current and lower CTM loss at around 0.2%, while



Excellent temperature performance

The temperature of HC module is 1.6 °C lower than that of the conventional module under the same working condition, which results less power loss



▲ 1500V high system voltage design

ISO 9001: 2015 **Quality Management System**

ISO 14001: 2015

Environmental Management System

IEC 61215 / IEC 61730

OHSAS 18001: 2007 Occupational Health & Safety Managemnet System













ELECTRICAL PARAMETERS @ STC

Max. Power Output Pmax (W)	445	450	455	460	465
Power Tolerance	0~+3%	0~+3%	0~+3%	0~+3%	0~+3%
Max. Power Voltage Vmp (V)	41.02	41.33	41.63	41.94	42.25
Max. Power Current Imp (A)	10.85	10.89	10.93	10.97	11.01
Open Circuit Voltage Voc (V)	49.50	49.70	49.89	50.09	50.29
Short Circuit Current Isc (A)	11.37	11.41	11.45	11.49	11.53
Module Efficiency (%)	20.47	20.71	20.93	21.17	21.40

^{*}STC (Standard Test Condition): Irradiance 1000W/m 2 , Cell Temperature 25 $^\circ$ C , Air Mass 1.5

ELECTRICAL PARAMETERS @ NOCT

Max.Power Output Pmax (W)	331	334	337	341	345	
Max. Power Voltage Vmp (V)	38.20	38.47	38.73	38.99	39.06	
Max. Power Current Imp (A)	8.65	8.68	8.71	8.75	8.84	
Open Circuit Voltage Voc (V)	46.01	46.18	46.35	46.52	46.74	
Short Circuit Current Isc (A)	9.18	9.22	9.25	9.28	9.31	

^{*}NOCT(Nominal Operating Cell Temperature): Irradiance 80 0W/m², Ambient Temperature 20 °C, Wind Speed 1m/s

TEMPERATURE COEFFICIENTS

Temperature Coefficients of Pmp	-0.36%/ °C
Temperature Coefficients of Voc	-0.29%/ °C
Temperature Coefficients of Isc	+0.048%/ °C

MECHANICAL PARAMETERS

Cell Type	Mono 166x83mm
Number of Cells	144pcs(6x24)
Dimensions (L*W*H)	2094x1038x35mm
Weight	23.3kg
Frame	Anodised Aluminum
Junction Box	IP67, 3 bypass diodes
Cable, Length	4.0mm ² , 300mm

OPERATING CONDITION

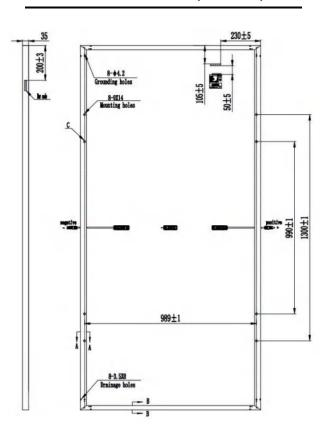
NOCT(°C)	45±2	
Fire Rating	Class A	
Max. Over Current(A)	20	
Max. Wind Load / Snow Load(pa)	2400/5400	
Operating Temperature(°C)	-40~+85	
Maximum System Voltage(V)	1500(DC)	

PACKAGE INFORMATION

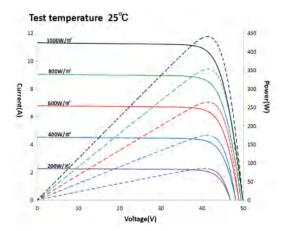
Container 40'HQ	715pcs
Quantity / Pallet	CTNR: 31pcs

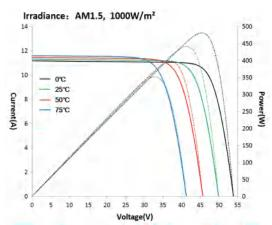
www.jshine-solar.com info@jshine-solar.com

ASSEMBLY DRAWING (Unit:mm)



I-V Curves





^{*}Measurement Tolerance (±3.0%)